

CUSTOMIZE WITH DECORATIVE OPTIONS

COLOR COLLECTION


Create custom appeal with our luxurious color collection. Exterior colors feature a cutting-edge polyurethane coating technology with heat-reflective pigments for a remarkably strong and fade-resistant finish. Interior woodgrain laminates are performance-engineered for superb durability that maintains its attractive appearance over the life of the product.



GRID OPTIONS

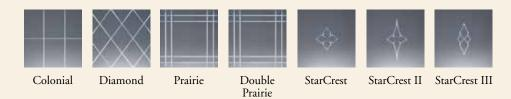
White[†]

Classic grids are available in complementary White or Beige, with colonial, diamond, prairie and double prairie patterns. Contoured colonial grids feature a modeled "cut wood" look and are available in complementary colors and in matching woodgrains.



V-GROOVED CUT GLASS

A beautiful cut glass pattern will lend a touch of elegance without obstructing the view.



†† White woodgrain is available with a beige base only; white woodgrain is not available for 6400 series patio doors.

Note: White and Beige windows will have matching interior hardware. Windows ordered with a Light Oak, Dark Oak, Soft Maple or Rich Maple interior will receive Pontiac Gold hardware. Windows ordered with a Cherry or Foxwood interior will receive Brown hardware.



bay or bow window is sealed and finished properly within the first 30 days after installation. Failure to properly finish and seal all of the wood components may caus the wood to fade, swell, warp, or develop other defects that would not be covered under your normal product warranty. ClimaTech is a registered trademark of AMI Intercept is a registered trademark of PPG Industries. ENERGY STAR name and logo are registered U.S. marks and are owned by the U.S. government. All specifications and designs are subject to change without notice. 6/14 7.5M/OP



TRADITIONAL EXCELLENCE

Backed by decades of manufacturing expertise, each of our windows are precision-engineered to ensure superior quality and beauty, as well as a weathertight construction that's virtually maintenance-free. Built with "Made in the U.S.A." pride, each window is custom-made to the precise measurements of your window openings, which is a significant advantage over stock or "ready-made" windows. From day one, you can depend on our professional and knowledgeable team to meet your every expectation for superb craftsmanship, excellent value and unparalleled customer service.



Conhance the beauty of your home with our distinctive window collection.



■ DOUBLE-HUNG WINDOWS

The simple, understated beauty of double-hung windows adds style and elegance to any home. A positive reflection of your good taste.

- Both sashes tilt in to allow easy cleaning from inside your home.
- Narrowline frame and sashes with fusion-welded corners increase strength and energy efficiency.
- Integrated sash-to-sill interlock provides a unified wall of strength; prevents the sash from bowing in extreme winds.
- Non-conductive composite reinforcement in the meeting rails allows for secure mounting of hardware and improves energy efficiency.
- True sloped sill creates a highly efficient drainage system.
- Constant force balance system for smooth sash operation.

■ HIGH-PERFORMANCE VINYL WINDOWS . . . A CLEAR REFLECTION OF BEAUTY AND STRENGTH

With our windows, you have found an excellent choice for your home. Refined quality and artistic detail merge with state-of-the-art technology for superior beauty, advanced energy efficiency, carefree upkeep and excellent value.

For many people, reducing energy costs is a primary reason for purchasing replacement windows. Windows are roughly 80% glass, so it's important to choose the best glass system for your home and climate. Each window is built with a dual-pane insulating glass unit with double-strength glass. Upgrading your windows to a high-performance ClimaTech® insulating glass package with Low-E glass, argon gas* and the PPG Intercept® Warm-Edge Spacer System will further increase year-round energy savings. Low-E (low-emissivity) glass features a virtually clear metallic coating that allows warm solar rays to penetrate your home in the winter to help reduce heating costs. In summer, Low-E glass helps block solar heat to keep your home cooler and reduce airconditioning usage. Low-E also minimizes UV rays that can cause furnishings to fade.

MEETS FUTURE ENERGY STAR® REQUIREMENTS TODAY!

Our windows meet or exceed stringent ENERGY STAR requirements, providing triple-pane energy-saving performance in a dual-pane unit. The dual-pane, doublestrength insulated glass, thermally optimized frame and sash and non-conductive composite reinforcements deliver premium window performance with everyday affordability.



Our windows are available with a variety of glass options. Please consult your window professional for he optimal glass package to meet the ENERGY STAR uirements for your home and climate zone.

- Sash gently opens outward with an easy-touch crank handle.
- appearance of a larger glass area.
- Heavy-duty hinge system provides multi-directional ventilation and allows sash cleaning from inside the home.
- Multi-point locking system ensures a tight seal.
- Multiple lite configurations available in


■ CASEMENT WINDOWS

- Beveled exterior sash design creates the

- a single mainframe.

AWNING WINDOWS

- Sash opens up and out for refreshing ventilation. • Combine with fixed lites for an expanded
- window design. • Beveled exterior sash design creates the
- appearance of a larger glass area. • Heavy-duty hinge ensures easy operation.
- Dual locking system on each side of the
- window creates a tight seal.
- Multiple lite configurations available in a single mainframe.



■ BAY AND BOW WINDOWS

SLIDING WINDOWS

for convenient cleaning.

and energy efficiency.

clean appearance.

• Large glass area allows for unobstructed

• Narrowline frame and sashes with

for smooth gliding performance.

• Hidden screen track for a neat,

• Both sashes slide horizontally and lift out

fusion-welded corners increase strength

• Nylon-encased dual brass roller system

- 1-1/4" furniture-grade veneer is standard in the construction of head, seatboard and jambs.
- Head and seatboard are available in oak or birch veneer finishes and ready for painting or staining.**
- 3" pre-insulated seatboard option helps increase energy savings.
- Available in a variety of colors and finishes; exterior roof system options also are offered.

GARDEN WINDOWS

- Ideal for indoor gardening all year long.
- Fully welded mainframe for strength and stability.
- Clear 1" insulated glass unit provides all-weather protection.
- Top sloped insulating glass panel is tempered for increased durability.
- Twin-sealing, fully screened, operating casements improves weather protection.
- 1" thick insulated glass unit with warm-edge spacer system saves energy year-round.

Classic and French.

· Steel reinforcements at the interlocks and lock rails increase structural integrity.

• Three distinctive styles in Contemporary,

• Premium vinyl mainframe and sash

feature a double-wall design and

multi-chambered construction.

 Precision-engineered tandem roller system ensures smooth operation.